Implementing Medication for Opioid Use Disorder and the Impact of COVID-19 on Treatment Engagement and Post-Release Overdose in a Statewide Correctional System

Elias Klemperer, PhD

Vermont Center on Behavior & Health,

Departments of Psychiatry and Psychological Science,

University of Vermont

Disclosure & funding

- Declaration of Interests: I have nothing to disclose.
- Funding: Research reported in this presentation is supported by an NIH HEAL Justice Community Opioid Innovation Network (JCOIN) Rapid Innovation Grant (JRIG) and the National Institute of General Medical Sciences of the National Institutes of Health (P20GM103644). I also receive funding from the National Institute on Drug Abuse (U54DA036114).



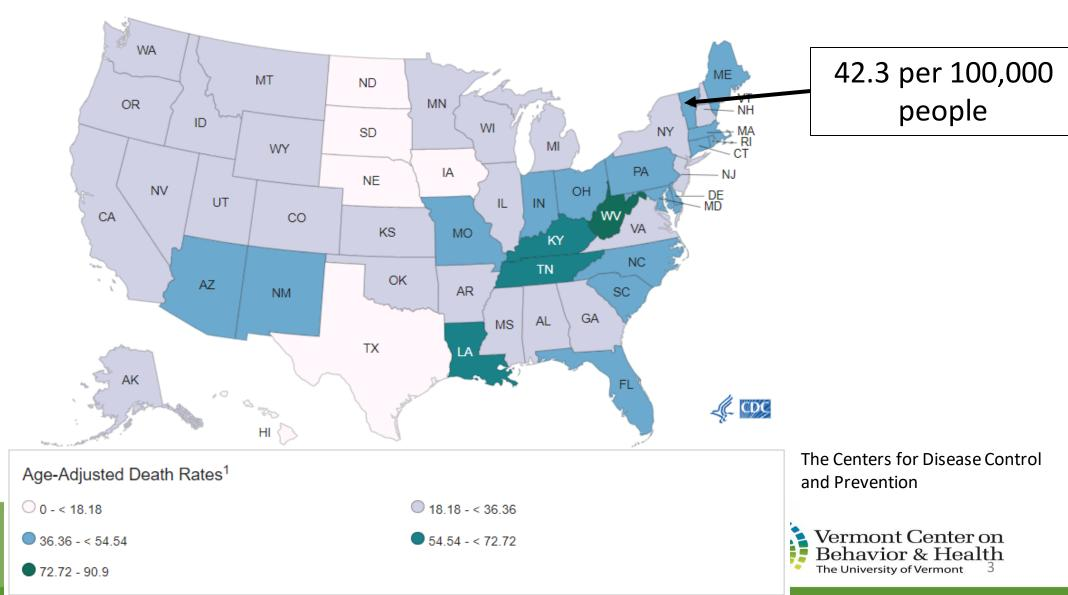


Past year opioid-involved overdose deaths

NIH HEAL

INITIATIVE

JUSTICE COMMUNITY OPIOID



Opioid use and incarceration

<u>Overdose</u>

- A leading cause of death upon release from incarceration (Binswanger et al., 2013)
- >10 times more likely within the first two weeks of release from incarceration (Merral et al., 2010; Binswanger et al., 2007)

Treatment

- Medications for opioid use disorder (MOUD) are the only effective treatments for OUD (Schuckit, 2016)
- Most people who are incarcerated do not have access to MOUD (Moore et al., 2019; Nunn et al., 2009)





Vermont Act 176

- Directs the Vermont Department of Corrections (VT DOC) to provide all FDA approved medications for opioid use disorder (MOUD) to all people who are incarcerated who meet medical necessity and want treatment.
- Provision of MOUD as soon as possible and lasts as long as is medically necessary.
- Directs VT DOC to administer buprenorphine as a frontline treatment and offer methadone and naltrexone as medically necessary.
- Passed May 25, 2018 & MOUD implementation began July 1, 2018.
- Report submitted to Vermont legislature in January 2022.





COVID-19 in VT correctional facilities

COVID-19 operational procedures began March 2020

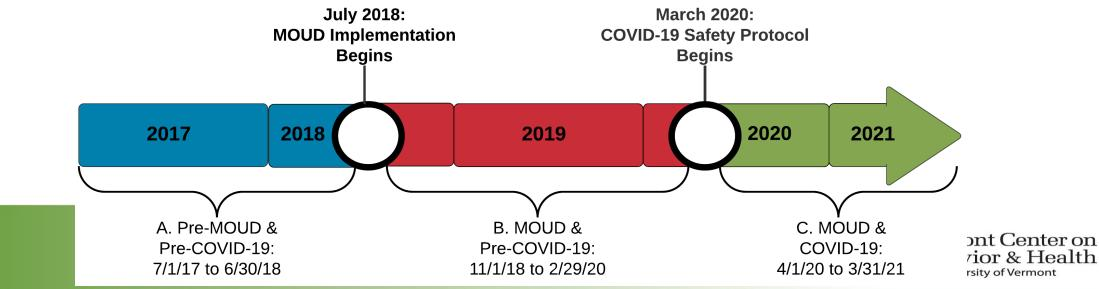
- Daily medical screenings
- Increased social distancing
- COVID-19 tests for all intakes
- Personal protective equipment



Aims

Assess change before vs after a) MOUD implementation and b) COVID-19

- 1. MOUD utilization while incarcerated
- 2. Treatment engagement following release from incarceration
- 3. Fatal and non-fatal overdoses following incarceration



Aim 1: MOUD utilization and characteristics of Tx engagement while incarcerated









NIH

HEAL

INITIATIVE

JUSTICE COMMUNITY OPIOID INNOVATION NETWORK (JCOIN)

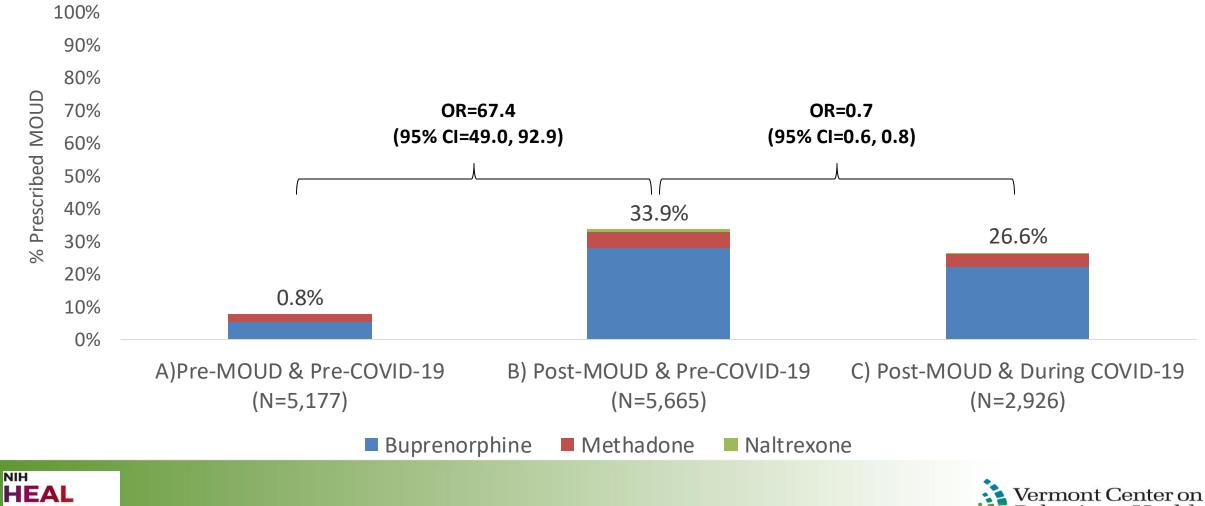
Incarcerated population characteristics

F	A) Pro MOUD &	B) Post MOUD &	C) Post MOUD & During	
	A) Pre-MOUD & $(n-1, 1, 2, 3, 3, 3, 3, 3, 3, 3, 3, 3, 3, 3, 3, 3,$	B) Post-MOUD &	C) Post-MOUD & During	
	Pre-COVID-19 (n=5,177)	Pre-COVID-19 (n=5,665)	COVID-19 (n=2,926)	
Mean (SD) Age	36.3 (11.5)	36.8 (11.5)	38.0 (11.4)	\Box
Gender, n (%)				
Female	852 (16.5)	975 (17.2)	368 (12.6)	
Male	4,299 (83.0)	4,651 (82.1)	2,516 (86.0)	
Transgender	22 (0.4)	24 (0.	24 (0.8)	
Missing or not reported	4 (0.1)	15 (0.3)	18 (0.6)	
Race, n (%)				
Black or AA	497 (9.6)	544 (9.6)	270 (9.2)	
White	4,267 (82.4)	4,623 (81.6)	2,490 (85.1)	
Other	74 (1.4)	93 (1.6)	92 (3.1)	
Missing or not reported	339 (6.6)	405 (7.2)	74 (2.5)	
Ethnicity, n (%)	•			
Hispanic	441 (8.5)	553 (9.8)	270 (9.2)	
Non-Hispanic	4,735 (91.5)	5,111 (90.2)	2,655 (90.7)	
Missing or not reported	1 (0.02)	1 (0.02)	1 (0.03)	
Marital status, n (%)	-		-	
Married/Civil Union	574 (11.1)	643 (11.4)	313 (10.7)	
Divorced/Separated	682 (13.2)	753 (13.3)	378 (12.9)	
Single	2,885 (55.7)	3,041 (53.7)	1,656 (56.6)	ero
Widowed	44 (0.9)	57 (1.0)	30 (1.0)	ealt
Missing or not reported	992 (19.2)	1,171 (20.7)	549 (18.8)	nt.



JUSTICE COMMUNITY OPIOID NOVATION NETWORK (JCOIN

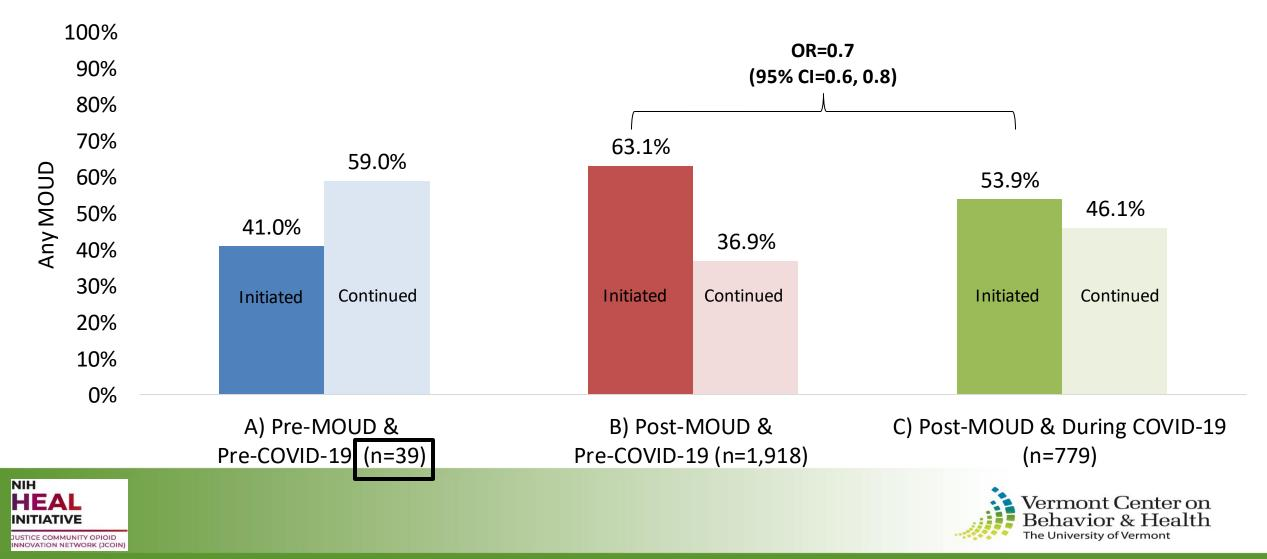
MOUD prescriptions among incarcerated individuals





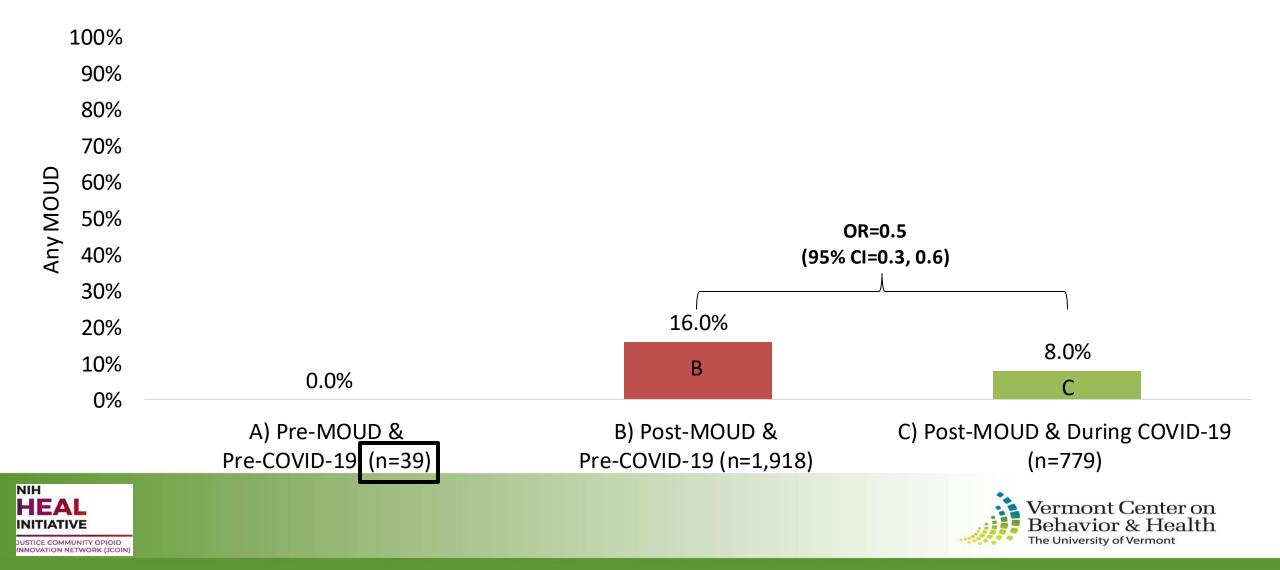


Initiated vs continued any MOUD among individuals who received MOUD while incarcerated



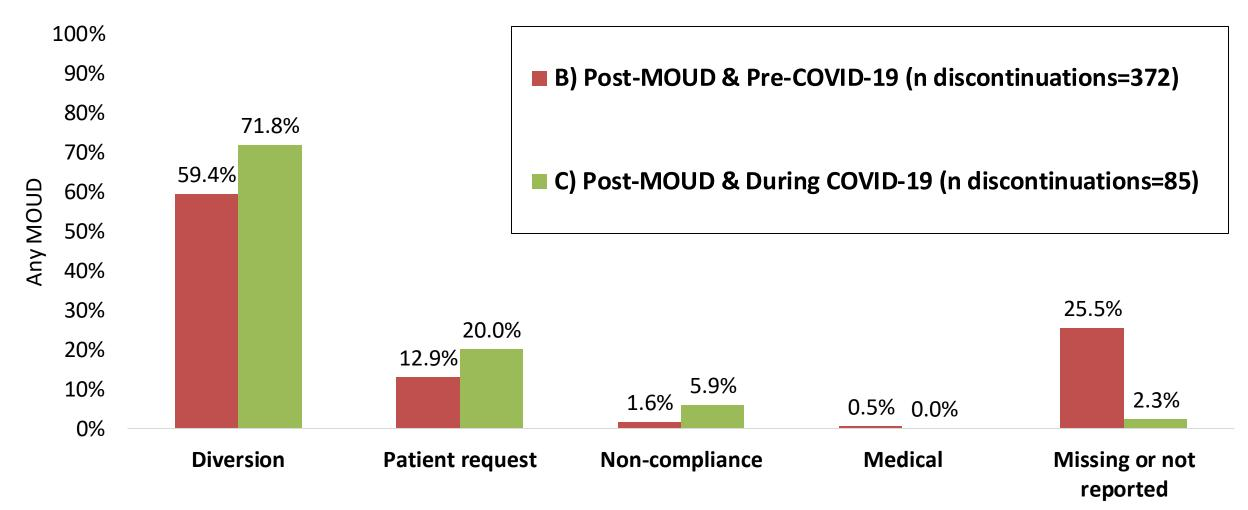


MOUD discontinuation among individuals who received MOUD while incarcerated





Reasons for discontinuing MOUD



Diversion=stockpiling or concealing the medication for transfer to another; **Patient request**= personal choice to discontinue the medication; **Medical**=discontinuation due to medical necessity; **Non-compliance**=interpersonal misconduct or failure to abide by the treatment contract.

Aim 2: Treatment engagement after release from incarceration

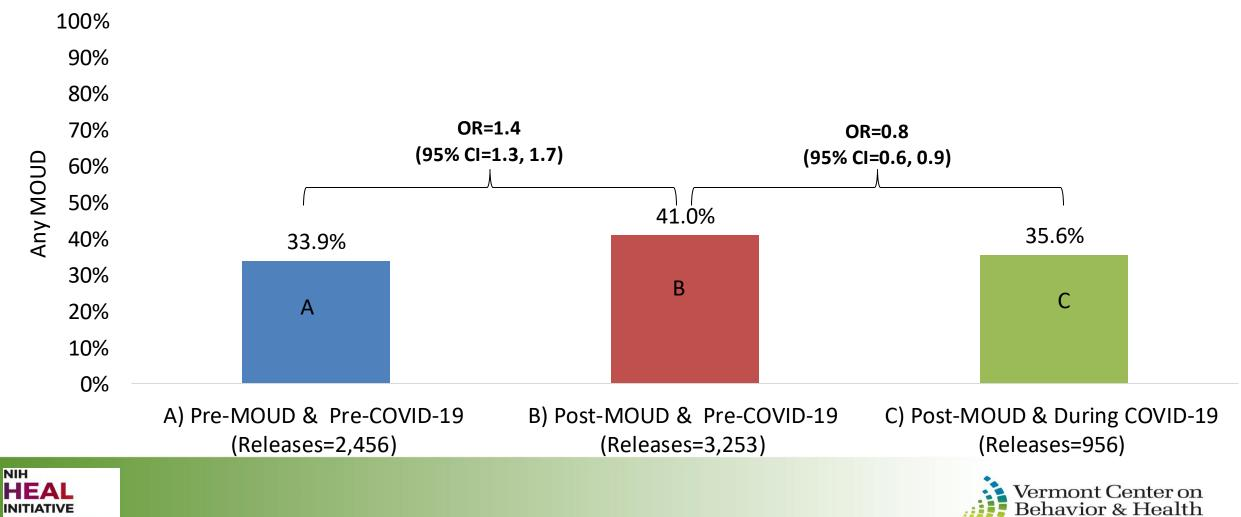








MOUD within 30 days after release from incarceration among people with OUD

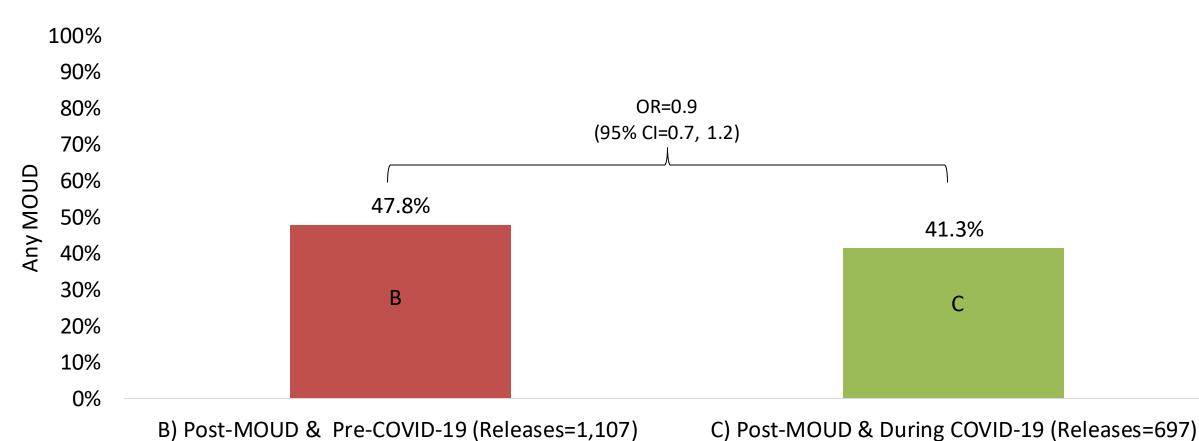


The University of Vermont

JUSTICE COMMUNITY OPIOID



MOUD within 30 days after release from incarceration among people who received MOUD while incarcerated



NIH HEAL INITIATIVE

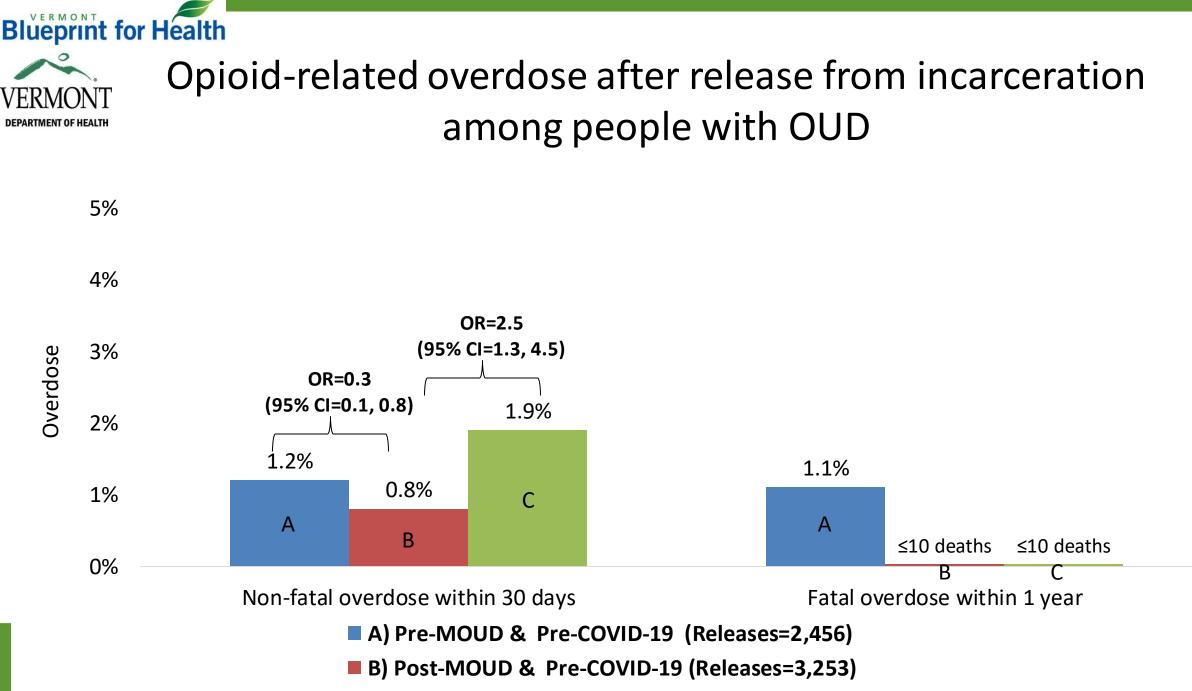


Aim 3: Fatal and non-fatal overdoses following release from incarceration









C) Post-MOUD & During COVID-19 (Releases=956)

Summary & Conclusions







Thank you

University of Vermont

- Abigail Crocker, PhD
- Stephen Higgins, PhD
- Richard Rawson, PhD
- Kelly Peck, PhD

Vermont Department of Corrections

- Annie Ramniceaunu, LCMHC, LADC
- Jessica King-Mohr, MA

Vermont Blueprint for Health

Laura Wreschnig, MA

UMass JCOIN

Elizabeth Evans, PhD

Contact: Elias.Klemperer@med.uvm.edu









Extra slides

Full Reference List

1. Scholl L, Seth P, Kariisa M, Wilson N, Baldwin G. Drug and opioid-involved overdose deaths — United States, 2013–2017. Morbidity and Mortality Weekly Report. 2019;67(5152):1419.

2. Dowell D, Arias E, Kochanek K, et al. Contribution of opioid-involved poisoning to the change in life expectancy in the United States, 2000-2015. JAMA. 2017;318(11):1065-1067.

3. Winkelman TN, Chang VW, Binswanger IA. Health, polysubstance use, and criminal justice involvement among adults with varying levels of opioid use. JAMA network open. 2018;1(3):e180558-e180558.

4. Binswanger IA, Blatchford PJ, Mueller SR, Stern MF. Mortality after prison release: opioid overdose and other causes of death, risk factors, and time trends from 1999 to 2009. Ann Intern Med. 2013;159(9):592-600.

5. Merrall EL, Kariminia A, Binswanger IA, et al. Meta-analysis of drug-related deaths soon after release from prison. Addiction. 2010;105(9):1545-1554.

6. Binswanger IA, Stern MF, Deyo RA, et al. Release from prison—a high risk of death for former inmates. N Engl J Med. 2007;356(2):157-165.

7. Schuckit MA. Treatment of opioid-use disorders. N Engl J Med. 2016;375(4):357-368.

8. Volkow ND, Frieden TR, Hyde PS, Cha SS. Medication-assisted therapies — tackling the opioid-overdose epidemic. N Engl J Med. 2014;370(22):2063-2066.

9. Schwartz RP, Gryczynski J, O'Grady KE, et al. Opioid agonist treatments and heroin overdose deaths in Baltimore, Maryland, 1995-2009. Am J Public Health. 2013;103(5):917-922.

10. Moore KE, Roberts W, Reid HH, Smith KM, Oberleitner LM, McKee SA. Effectiveness of medication assisted treatment for opioid use in prison and jail settings: A meta - analysis and systematic review. J Subst Abuse Treat. 2019;99:32-43.

11. Nunn A, Zaller N, Dickman S, Trimbur C, Nijhawan A, Rich JD. Methadone and buprenorphine prescribing and referral practices in US prison systems: results from a nationwide survey. Drug Alcohol Depend. 2009;105(1-2):83-88.

12. Mukherjee TI, El-Bassel N. The perfect storm: COVID-19, mass incarceration and the opioid epidemic. Int J Drug Policy. 2020:102819.

13. Hawks L, Woolhandler S, McCormick D. COVID-19 in prisons and jails in the United States. JAMA Internal Medicine. 2020.

14. Akiyama MJ, Spaulding AC, Rich JD. Flattening the Curve for Incarcerated Populations - Covid-19 in Jails and Prisons. N Engl J Med. 2020;382(22):2075-2077.

15. Wallace M, Hagan L, Curran KG, et al. COVID-19 in correctional and detention facilities — United States, February–April 2020. 2020.

16. Clarke JG, Martin RA, Gresko SA, Rich JD. The first comprehensive program for opioid use disorder in a US statewide correctional system. In: American Public Health Association; 2018.

17. Green TC, Clarke J, Brinkley-Rubinstein L, et al. Postincarceration fatal overdoses after implementing medications for addiction treatment in a statewide correctional system. JAMA psychiatry. 2018;75(4):405-407.

18. Alexander GC, Stoller KB, Haffajee RL, Saloner B. An epidemic in the midst of a pandemic: opioid use disorder and COVID-19. In: American College of Physicians; 2020.

19. Substance Abuse and Mental Health Services Administration (SAMHSA). Opioid Treatment Program (OTP) Guidance. https://www.samhsa.gov/sites/default/files/otp-guidance-20200316.pdf. Published 2020. Accessed July 8, 2020.

20. Vermont Department of Corrections (VTDOC). COVID-19 Protocols and Guidelines. https://doc.vermont.gov/content/covid-19-protocols-and-guidelines. Published 2020. Accessed July 10, 2020.

21. Vermont Department of Corrections (VTDOC). Vermont Department of Corrections: In-State Inmate Release Report 2/25/20-6/15/20.

https://doc.vermont.gov/sites/correct/files/documents/ReleaseReport_through6-15-20.pdf. Published 2020. Accessed July 10, 2020.

22. National Institute on Drug Abuse (NIDA). Opioid Summaries by State. https://www.drugabuse.gov/drugs-abuse/opioids/opioid-summaries-by-state. Published 2019. Accessed February 20, 2020.

23. Rawson R, Cousins SJ, McCann M, Pearce R, Van Donsel A. Assessment of medication for opioid use disorder as delivered within the Vermont hub and spoke system. J Subst Abuse Treat. 2019;97:84-90.

24. Rawson RA, Rieckmann T, Cousins S, McCann M, Pearce R. Patient perceptions of treatment with medication treatment for opioid use disorder (MOUD) in the Vermont hub-and-spoke system. *Prev Med.* 2019;128:105785.

25. Miele GM, Caton L, Freese TE, et al. Implementation of the hub and spoke model for opioid use disorders in California: Rationale, design and anticipated impact. *J Subst Abuse Treat.* 2020;108:20-25. 26. Gale NK, Heath G, Cameron E, Rashid S, Redwood S. Using the framework method for the analysis of gualitative data in multi-disciplinary health research. *BMC Med Res Methodol.* 2013;13(1):117.

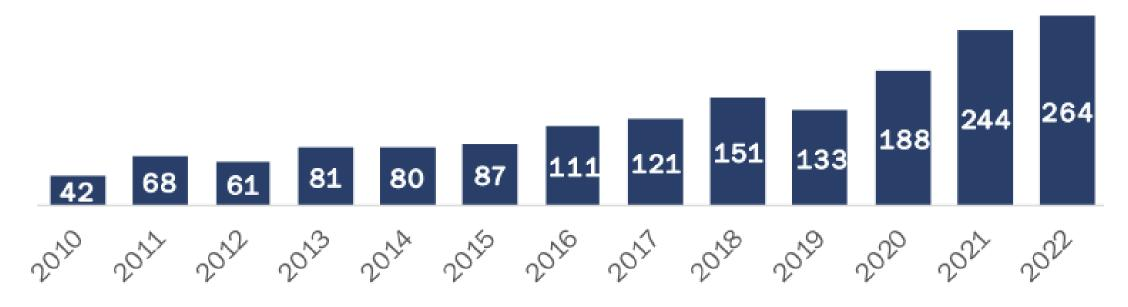
27. Miles M, Huberman A. An Expanded Sourcebook: Qualitative Data Analysis. Thousand Oaks, CA: Sage Publications, Inc; 1994.





Opioid-related fatalities in Vermont

Figure 1: The total number of accidental and undetermined fatal drug overdoses among Vermont residents has increased more than 500% between 2010 and 2022



Vermont Department of Health, 2023

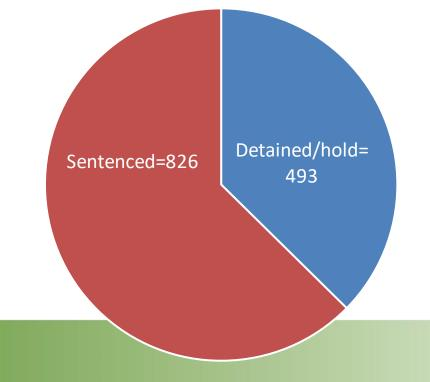




Vermont correctional facilities

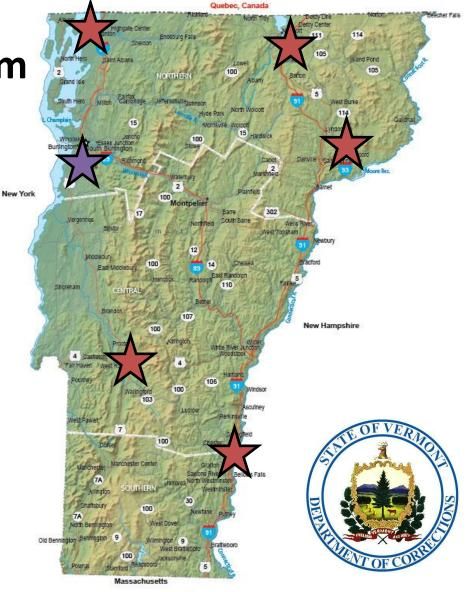
 Unified (prison & jail) state-run system with 6 facilities (5 male + 1 female)

Booking Status (N=1,329)

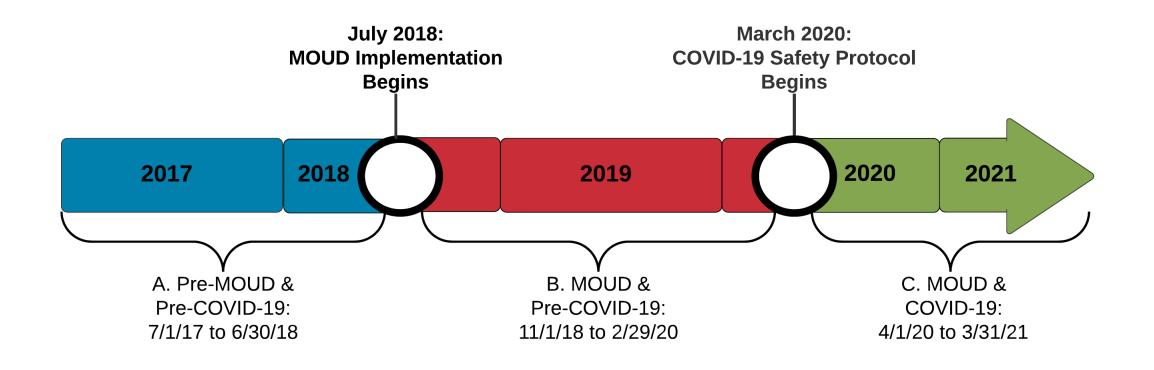


NIH

USTICE COMMUNITY OPIOID



Timeline







Treatment in the community: Vermont hub and spoke model

9 Regional hubs

- Offer treatment for complex addiction
- Assessment, MOUD, & counseling
- Training & consultation for spokes

>75 Spokes

NIH

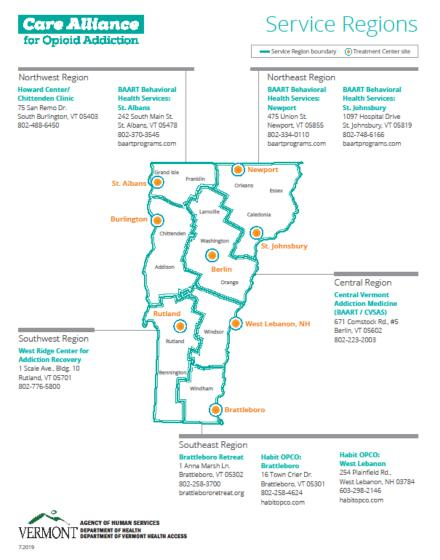
HEAL

INITIATIVE

JUSTICE COMMUNITY OPIOID

- Ongoing treatment in community settings
- Mostly primary care or family medicine





Exploratory Aim 1a: VT DOC healthcare providers' and administrators' perspective on use of MOUD





The University of Vermont

LARNER COLLEGE OF MEDICINE





MOUD Diversion

MOUD: Very Helpful and Frequently Diverted

- "I believe in MAT.... because there are people that it's very useful for and they're using it for what it's designed to do but then there are people who don't really need it, they get on it so they can sell it and buy commissary because it's a commodity."
- "There are positives around continuity of care and, you know, the folks that really can benefit from this program, that are working the program, that aren't diverting..."
- "...you have this core group that really want the services. It's a tool, right? MAT's a tool that people use and it has success but there's also so much abuse..."



COVID-19 Increased Diversion

COVID Safety Protocols

- Changes in MOUD Distribution
- Social Distancing & Mask Wearing

Increased Downtime

- Decreased programming/Rec Time
- Decreased counseling
- Increased Staff Burden
 - Decreased number of personnel
 - Increased workload

"The hard part through the whole pandemic, though, has been during lockdowns where we have to dispense medications in cells. We're not watching a person for 10 to 15 minutes, making them drink water. We're dispensing the med under the tongue, doing the mouth check that it's under the tongue, walking away, and Lord only knows what happens after that."



Perceived Reasons for MOUD Diversion

• Distributing MOUD

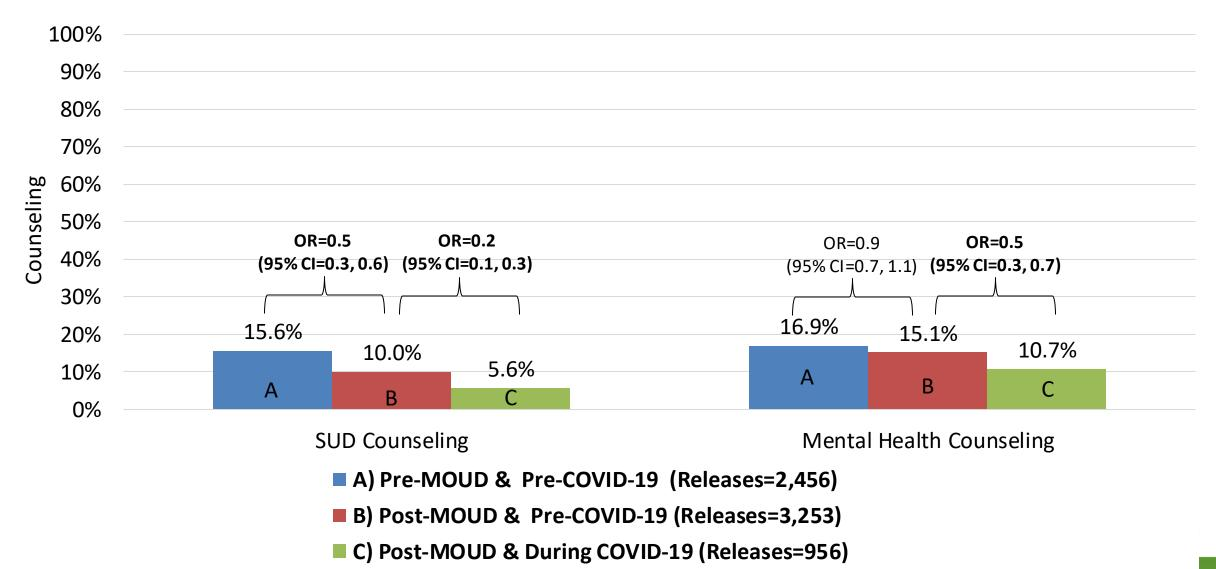
- To sell or trade as currency
- In response to strong-arming or bullying
- Obtaining MOUD illicitly
 - "To get high" (i.e., recreational)
 - While waiting to be inducted
- Personal use in a way not prescribed
 - Split dosing
 - "Addictive personality"

"I think some inmates see it as a business plan. It's a form of currency here, so if you can get on MAT even if you have OUD, maybe you can divert part of your dose and then, you know, use that as, you know, to trade for other things or for canteen."



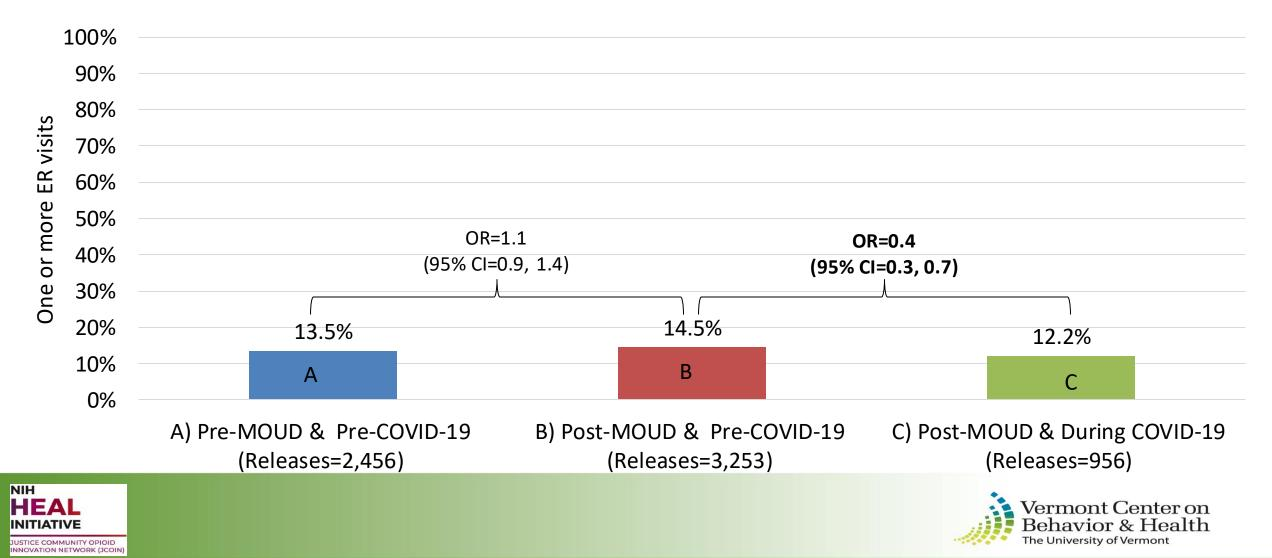


Counseling within 30 days after release from incarceration among people with OUD





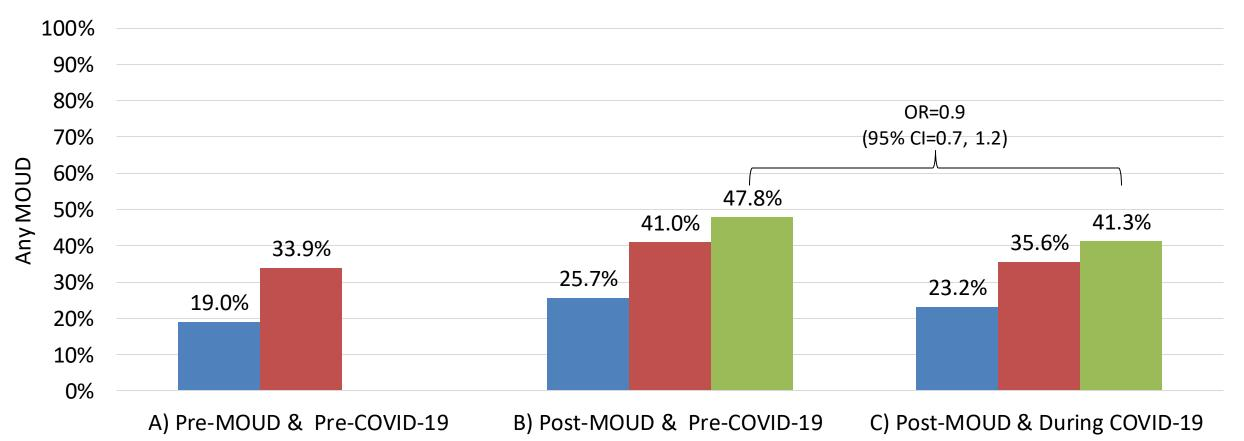
Emergency room (ER) visits within 30 days after release from incarceration among people with OUD





MOUD Within 30 Days After Release from

Incarceration



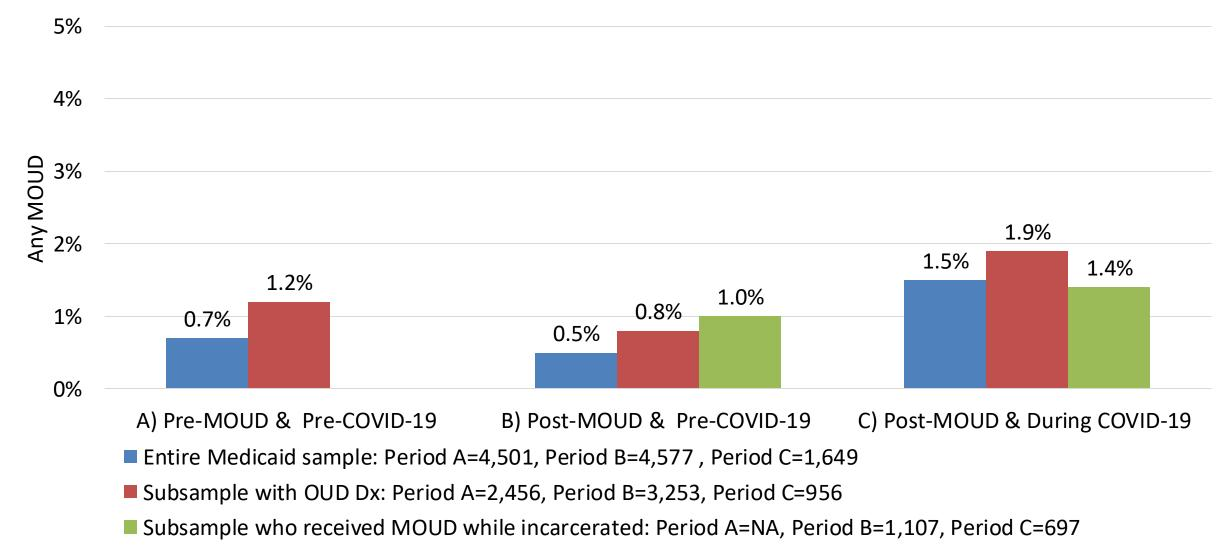
Entire Medicaid sample: Period A=4,501, Period B=4,577, Period C=1,649

Subsample with OUD Dx: Period A=2,456, Period B=3,253, Period C=956

Subsample who received MOUD while incarcerated: Period A=NA, Period B=1,107, Period C=697

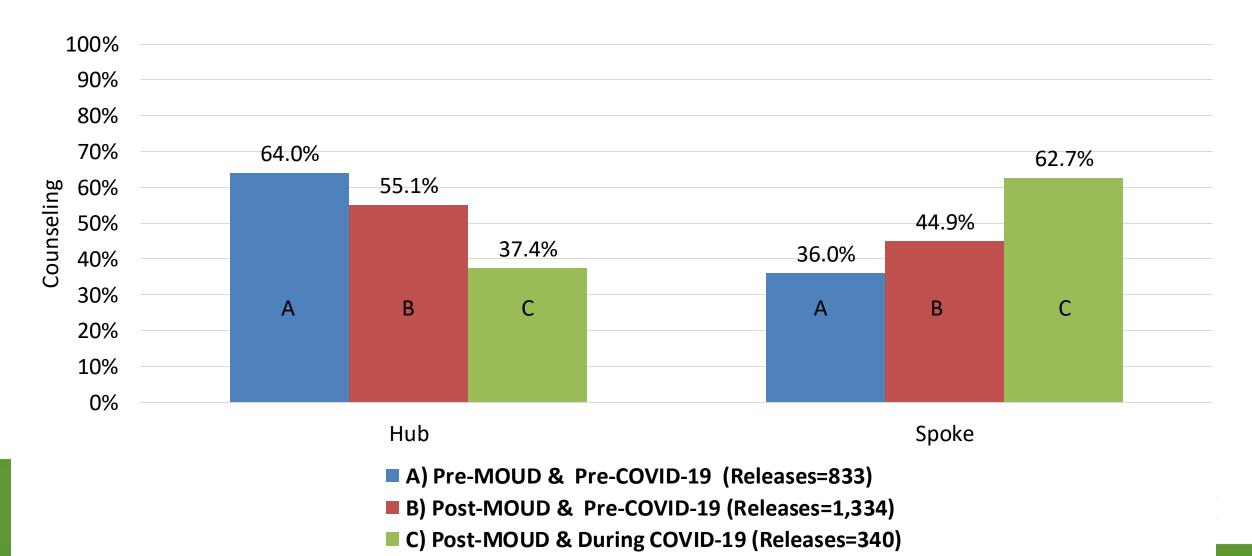


Non-fatal Opioid-related Overdose Within 30 Days After Release from Incarceration



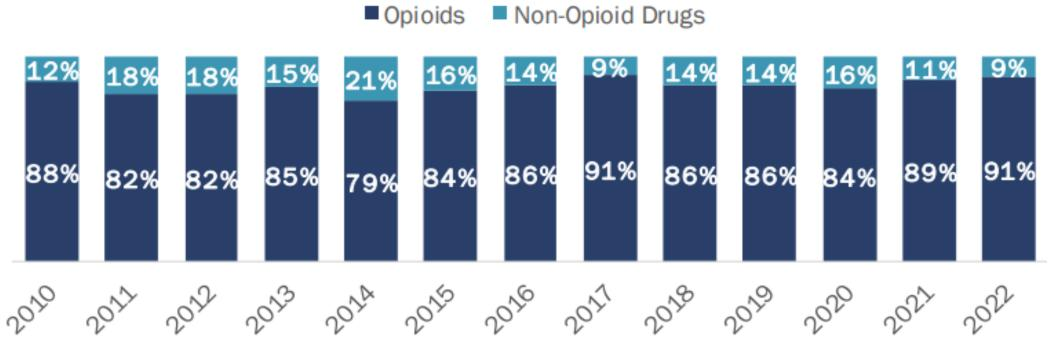


Point of First Contact for Those Who Received MOUD Within 30 Days After Release from Incarceration



Opioid-related fatalities in Vermont

Figure 2: Nearly all accidental and undetermined drug overdose deaths involve opioids



Vermont Department of Health, 2023





Data sources

Data from the VT DOC regarding incarcerated individuals

- Demographic characteristics
- Type of MOUD prescribed
- MOUD initiation, continuation, and discontinuation
- Reasons for MOUD disctontinuations
- MOUD-related adverse events
 - Emergency room visits
 - Non-fatal overdoses
 - Fatal overdoses





ermont Center on ehavior & Health University of Vermont

