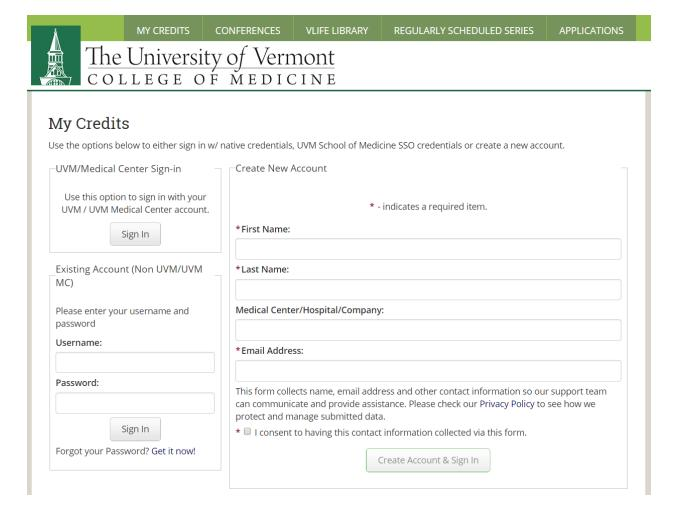


# Instructions for Accessing vLIFE Online Library

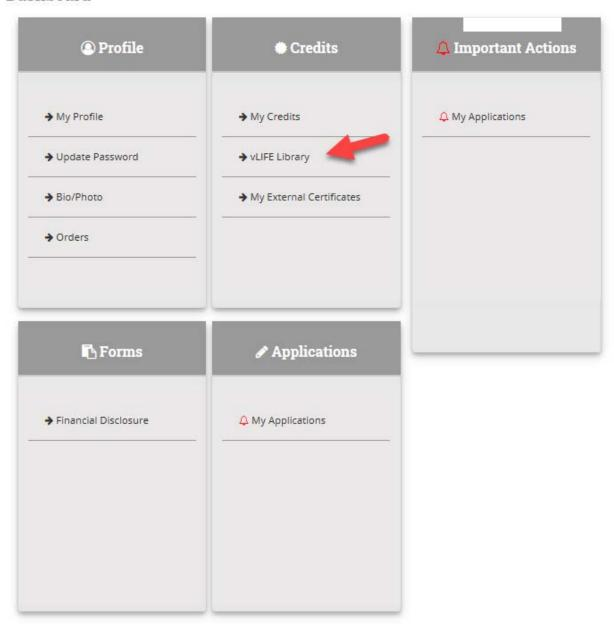
- 1. Login to My Credits
  - a. UVM/UVM Medical Center Sign-in
  - b. Existing non-UVM/UVM Medical Center Sign-in (bottom left)
  - c. Create a New Account (right)



- 2. Click on Dashboard
- 3. Select vLIFE Library from the Credits Box



## Dashboard



### 4. Click on "Find Online Courses"

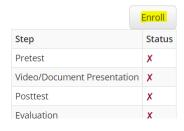


### 5. Click on "Search"



- 6. Scroll to find materials of interest and click on title to access material.
- 7. Click on "Enroll" to begin. The status for each step with change to ✓ once completed.

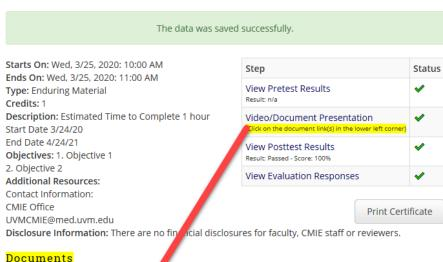
Starts On: Mon, 12/11, 2017: 5:00 PM Ends On: Sat, 11/30, 2019: 6:30 PM Type: Enduring Material Credits: 2



My Account My Credits vLIFE Library My External Certificates My Applications

- Take Pretest.
- 9. Click here to view video

## Test RSS Enduring Material



#### Karen Whitcomb



#### Documents

The available documents are listed Jelow. Click on a document to review it. Viewed documents will appear with a check mark.

CLICK HERE TO VIEW VIDEO

This is the My Credits / Application portal for the University of Vermont Office of Continuing Medical and Interprofessional Education.

For Assistance email <u>UVMCMIE@med.uvm.edu</u>

Connect



- 9. Take Posttest.
- 10. Complete Evaluation
- 11. Print Certificate